

# 400Vdc/500-600Vac Time-Delay 5x20mm Fuses S505H Series Preliminary









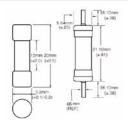
### Description

- Time-delay, high breaking capacity
- 5 x 20mm physical size
- Ceramic tube with plated end cap construction
- Designed to IEC 60127-2, Standard, Sheet 5
- · RoHS Compliant, lead free and halogen free
- Optional axial leads available

**Specifications** 

Electrical Characteristics									
	1.5l <sub>n</sub>	2.11 <sub>n</sub>	2.75l <sub>n</sub>		4I <sub>n</sub>		10I <sub>n</sub>		
Amps	Min min.	Max min.	Min ms	Max s	Min ms	Max s	Min ms	Max ms	
<1A	>60	<30	>250	<80	>50	<5	>5	<150	
1A-3.15A	>60	<30	>750	<80	>95	<5	>10	<150	
4A-6.3A	>60	<30	>750	<80	>150	<5	>10	<150	
8A-10A	>30	<30	>750	<80	>150	<5	>10	<150	

### **Dimensions - mm**

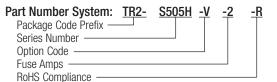


# Agency Information S505H-XXX-R (Ferrule)

- cURus approval: Guide JFHR2, File E56412 and Guide JFHR8, File E56412
- CCC: 2A-4A, Cert. No.: 2010010207395946; 5A-6.3A Cert. No.: 2010010207390567
- CQC Approval: 8A-10A, Cert. No.: CQC10012043350
- TUV Approval: 2A-10A, Cert. No.: R50172128
- PSE Approval: 1A-5A, Cert. No.: JET1641-31003-1009; 6.3A-10A, Cert. No:JET1641-31003-1011.

## S505H-V-XXX-R (Axial Leads)

- PSE Approval: 1A-5A, Cert. No.: JET1641-31003-1010; 6.3A-10A, Cert. No: JET1641-31003-1012
- cURus approval: Guide JFHR2, File E56412 and Guide JFHR8, File E56412



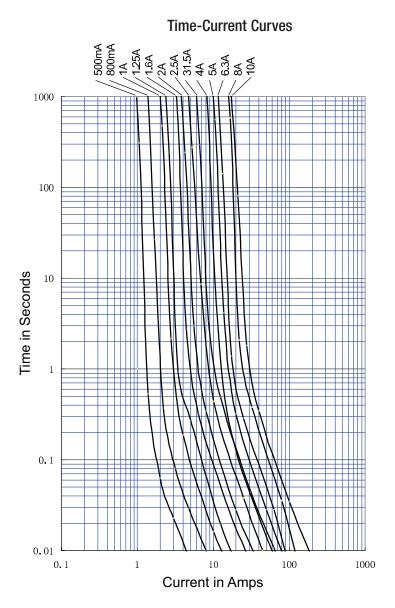
## **Ordering**

Specify product by package code prefix and option code.

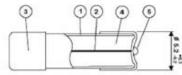
	Voltage	Max.	Voltage	Interruptii	ng Rating (	A)² Under	Typical DC Cold	Typical Voltage	Typical		Age	ncy A	pprovals	
Catalog	Rating	Rating <sup>1</sup>		250 Max 400		Resistance	Drop	Value	250Vac					
Number	Vac	AC	DC	Vac	Volts	Vdc	$\Omega^3$	(mV)⁴	I2t (A2s)5	TUV <sup>6</sup>	CQC <sup>6</sup>	CCC <sub>6</sub>	PSE/JET	cURus <sup>7</sup>
S505H-500-R	250	600	400	1500	100	1500	0.507	295	0.188					Х
S505H-800-R	250	600	400	1500	100	1500	0.237	189	0.632					Х
S505H-1-R	250	600	400	1500	100	1500	0.14	153	1.28				Χ	Х
S505H-1.25-R	250	600	400	1500	100	1500	0.108	150	2.22				Χ	Х
S505H-1.6-R	250	600	400	1500	100	1500	0.07	125	6.78				Х	Х
S505H-2-R	250	600	400	1500	100	1500	0.055	128	11.44	X		Χ	Χ	Х
S505H-2.5-R	250	600	400	1500	100	1500	0.04	126	24.23	Χ		Χ	Χ	Х
S505H-3.15-R	250	600	400	1500	100	1500	0.031	121	43.55	Χ		Χ	Χ	Х
S505H-4-R	250	600	400	1500	100	1500	0.019	90	38.45	Χ		Χ	Χ	Х
S505H-5-R	250	600	400	1500	100	1500	0.015	89	71.3	X		Х	Χ	Х
S505H-6.3-R	250	500	400	1500	100	500	0.011	80	111.4	Х		Χ	Χ	Х
S505H-8-R	250	500	400	1500	100	500	0.007	76	228.2	Χ	Χ		Χ	Х
S505H-10-R	250	500	400	1500	100	500	0.006	72	349.5	Х	Х		Χ	Х

- 1. Max. Voltage rating: Base on the breaking capacity test according to UL.
- Breaking Capacity of 250VAC/1500A is tested by all agency approvals, test condition is 250Vac, PF: 0.7-0.8.
  - Breaking Capacity of Max. voltage is tested by UL, PF:1.
  - Breaking Capacity Test of DC is tested by UL under Capacitor Bank 4800mF (for 400V, 1500A), 2400mF (for 400V, 500A).
- 3. Cold Resistance: Measure at <10% rated current.
- 4. Typical Voltage Drop: Voltage drop is measured under ambient 20°C with rated current
- 5. Typical Pre-Arc I2t: Measured at 10In DC
- Does not apply to axial leaded versions.
- 7. 600/500Vac, 400Vdc.

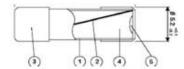
0311 BU-SB11276 Page 1 of 2 Data Sheet 4406 **COOPER BUSSMann** 



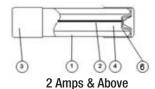




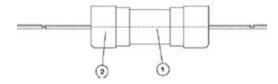
500-800mA



1-1.6 Amps



- -
- 1. Ceramic Tube
- 2. Wire Fuse Element
- 3. Plated Fuse Cap
- 4. Filler
- 5. Solder
- 6. Eyelet



**Axial Leaded Versions** 

- 1. S505H-XXX-R
- 2. Axial Leaded Cap

	Packaging Code					
Packaging Code Prefix	Description					
BK-	100 fuses packed into a cardboard carton with flaps folded					
BK1-	1000 fuses packed into a poly bag					
TR2-	1500 axial leaded fuses on tape and reel					
	Option Code					
Option Code	Description					
-V	Axial leads – copper tinned wire with nickel plated brass end caps					
-R	RoHS compliant version					

The only controlled copy of this Data Sheet is the electronic read-only version located on the Cooper Bussmann Network Drive. All other copies of this document are by definition uncontrolled. This bulletin is intended to clearly present comprehensive product data and provide technical information that will help the end user with design applications. Cooper Bussmann reserves the right, without notice, to change design or construction of any products and to discontinue or limit distribution of any products. Cooper Bussmann also reserves the right to change or update, without notice, any technical information contained in this bulletin. Once a product has been selected, it should be tested by the user in all possible applications.

Life Support Policy: Cooper Bussmann does not authorize the use of any of its products for use in life support devices or systems without the express written approval of an officer of the Company. Life support systems are devices which support or sustain life, and whose failure to perform, when properly used in accordance with instructions for use provided in the labeling, can be reasonably expected to result in significant injury to the user.

© 2011 Cooper Bussmann www.cooperbussmann.com







